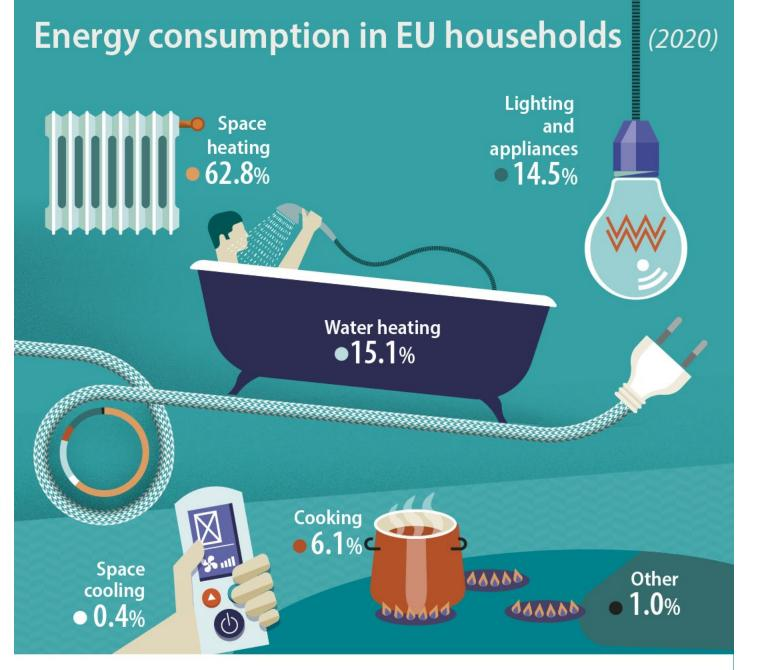


Final energy consumption in households - Eurostat

Presentation of the results of the "Energy consumption in households" survey by Statistica Moldovei

Eurostat

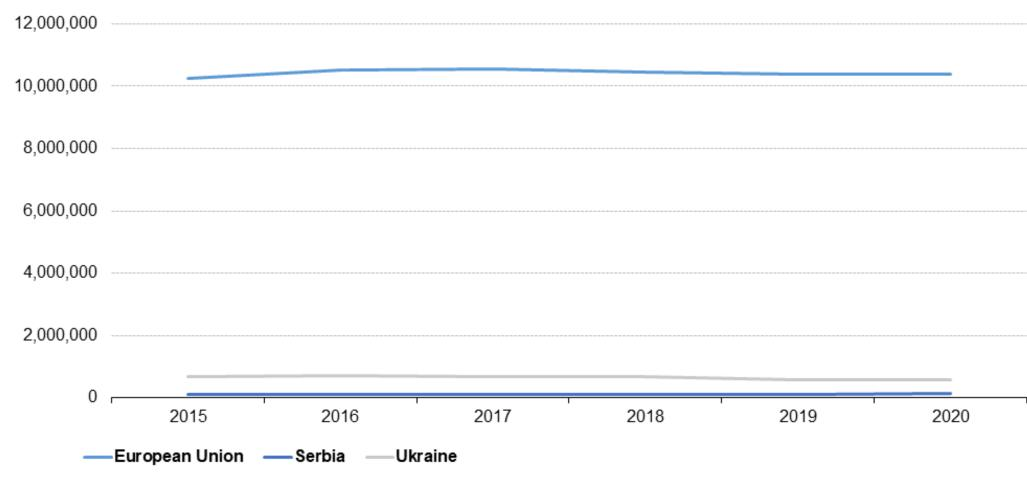
24 November 2022





Final energy consumption in households, Energy Community, 2015-2020







Final energy consumption in households, Energy Community, 2015-2020

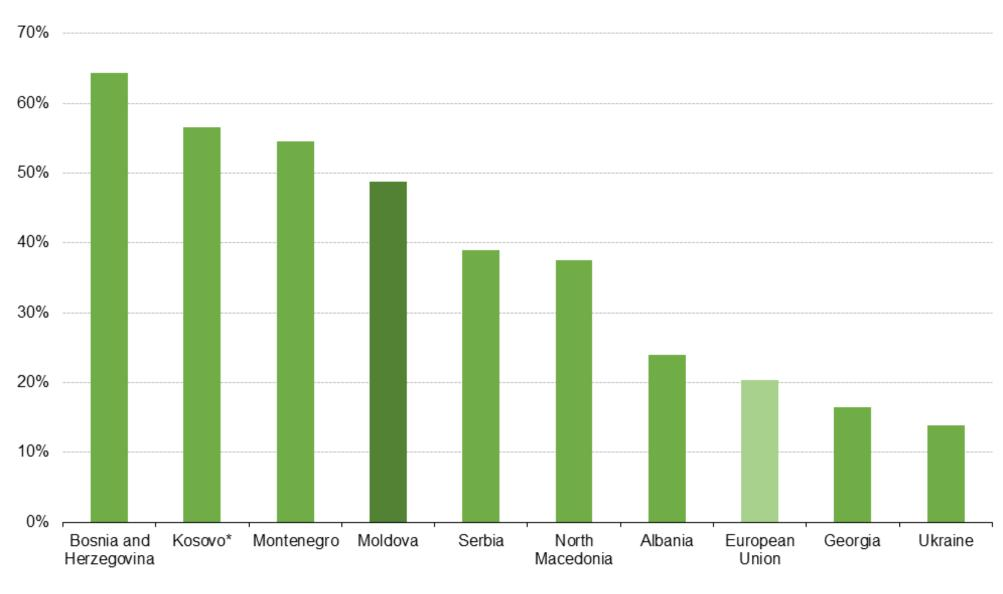
(TJ) 160,000 140,000 120,000 100,000 80,000 60,000 40,000 20,000 2015 2016 2017 2018 2019 2020 - Montenegro --- North Macedonia Albania Serbia Moldova Bosnia and Herzegovina — Kosovo* Georgia

^{*} This designation is without prejudice to positions on status, and is in line with UNSCR 1244/1999 and the ICJ Opinion on the Kosovo declaration of independence.





Share of renewables in the Households sector, Energy Community, 2020



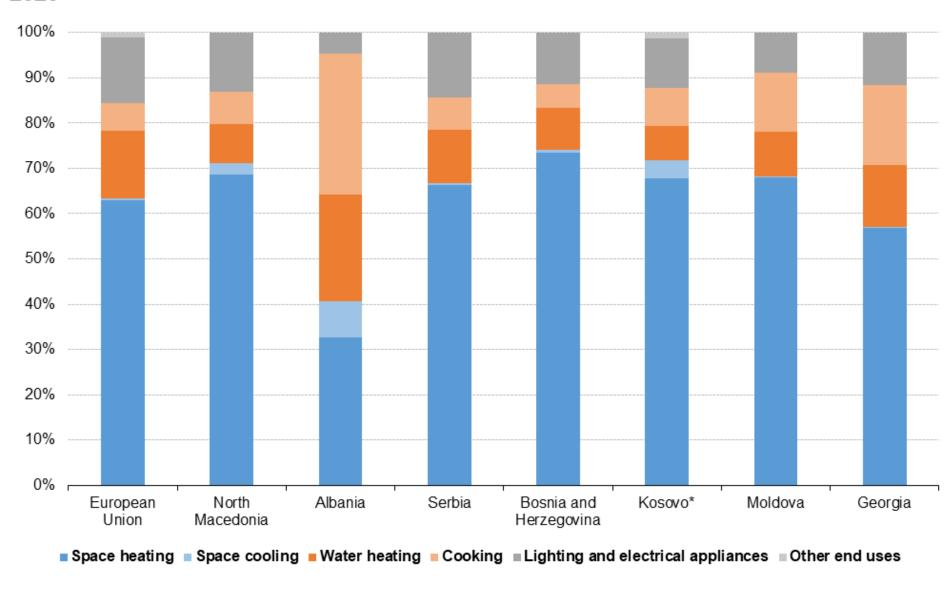
^{*}This designation is without prejudice to positions on status, and is in line with UNSCR 1244 and the ICJ Opinion on the Kosovo declaration of independence.

Source: Eurostat (nrg_bal_c)



eurostat

Share of end uses in the Households sector, Energy Community, 2020



Montenegro and Ukraine: data not available.

Source: Eurostat (nrg d hhq)





^{*}This designation is without prejudice to positions on status, and is in line with UNSCR 1244 and the ICJ Opinion on the Kosovo declaration of independence.



Manual for statistics on energy consumption in households





Thank you



© European Union 2020

Unless otherwise noted the reuse of this presentation is authorised under the <u>CC BY 4.0</u> license. For any use or reproduction of elements that are not owned by the EU, permission may need to be sought directly from the respective right holders.

